MYTREX

Manufacturer: SOTSU Medical Co., Ltd 3-1-10-5F, Minami-Hakata Station, Hakata-ku, Fukuoka City, Fukuoka Prefecture


> https://mytrex.jp Designed in Japan. Made in China.

©2022 SOTSU MEDICAL CO., LTD. 202201KE

MYTREX HIHO FINE BUBBLE⁺

User's Guide

Thank you very much for purchase our products recently. Please read the instruction manual carefully to ensure correct and safe use. This instruction manual comes with a warranty certificate. Please keep it properly after reading.



Within the period and	conditions specified in this wa	contact our customer service. rranty certificate, the promise of free gal restrictions on the customer.	
Warranty certific	ate M	odel: MT-HFBP22SL	A WARNING
Name, address, phor	e number		 The following people cannot use. (Accidents, skin problems and etc.) Physical Disabilities, Young Children. Those who are allergic to metal.
After service: Address:			 Do not use in the following equipment and environment. (Accidents, injuries, malfunctions, fading, blockages, etc.) Instant water heater for kitchen. Balance Pot Shower. Places where many people enter and exit without a specific number (public baths and
The warranty period: 1 ye	ar under normal use Purchased d	ate: MM/DD/YYYY	entertainment facilities) • Places using hot spring water and well water as water sources.
33			2

Precautions for safety		
 WARNING Please pre-adjust the appropriate bath water temperature (recommended temperature is 5-45 degrees) (Hot water can cause burns) Hot water cannot circulate when the temperature is above 60 degrees during bathing. (The reason is that the shower head itself can malfunction and deform, and the shower head itself at high temperatures can also cause burns) 	 Malfunctions and damages caused by natural disasters such as fire and lightning, as well as external factors such as saline-alkali pollution, public nuisance pollution, gas pollution, and abnormal voltage. Malfunctions and damages caused by deterioration and replacement of accessories. Malfunctions and damages caused by improper maintenance. Malfunctions and damages caused by dropping and impact due to improper storage. Malfunctions and damages caused by non-general household use (Used for commerce, vehicles and ships). Malfunctions and damages caused by purchases not from authorized distributors and official stores. 	
 Do not disassemble, repair, or modify the shower head and accessories for purposes other than those specified in the user manual. (The reason is that it will cause burns, damage and water leakage) 	 Our company will not be responsible for any direct or indirect damages or problems related to this product mentioned. The delivery fees during the warranty period are in principle borne by the customer. Please keep the original packaging when return. This warranty will not be issued again, please keep it properly. Our company has the right to modify the warranty conditionst. 	

About warranty

This user manual comes with a warranty certificate. If any malfunctions occur during use, we guarantee free repair or return. From the date of purchase, if the product malfunctions during the warranty period, please provide the product, warranty certificate, and documents with the purchase date (such as receipts, bills of lading and etc.) for verification with the store you purchased and our customer service.

The warranty period is within 1 year from the date of purchase.

1. This warranty certificate does not apply to accidents that occur during the warranty period due to the following circumstances.

•Malfunctions and damages caused by not following the methods specified in the manual •Malfunctions and damages caused by improper use, modification and self-repairing

31

5

WARNING

 Water heaters, faucet fittings, ventilation equipment and other devices need to be installed in accordance with different product manuals. The reason is that wrong operation can cause accidents and malfunctions.

▲ NOTICE

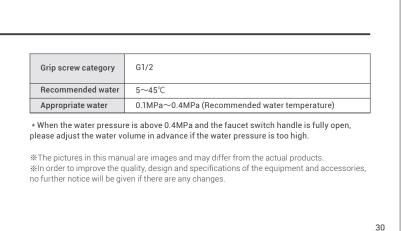
- When the water of flow is too strong, hold on to the shower head and gradually adjust the water discharge.
 (When the shower head is removed from the hook, falling and excessive force will cause damage)
- Do not put the shower head on the ground, drop or collide it. (The reason is that it will cause malfunction, damage and water leakage. Stepping on it is easy to slip and get injured)

4

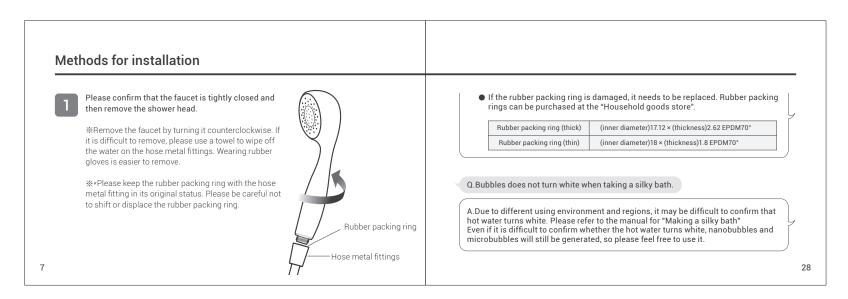
6

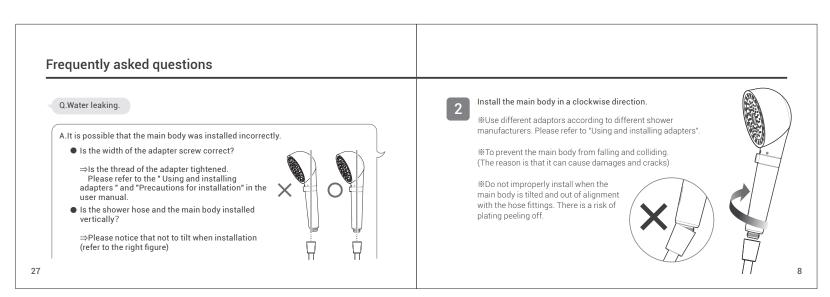
Precautions	for	safety
-------------	-----	--------

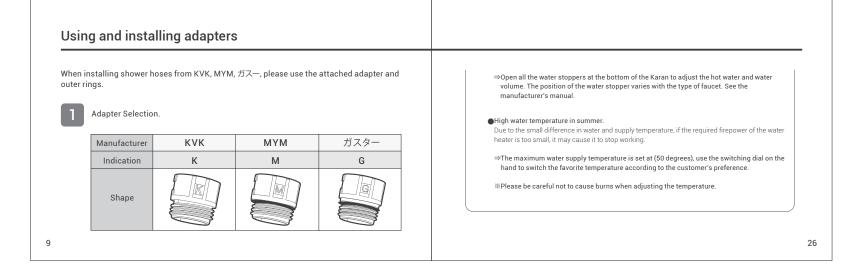
- Do not use chlorinated gas antifungal agents and cleaners. (The reason is that the exhaust gas will cause corrosion, deterioration and water leakage of metals such as stainless steel and rubber)
- Clean water from the shower head after use to prevent freezing. (The reason is that it will cause malfunction, damage and water leakage)
 %If damage is caused by freezing, repairs during the warranty period will be charged.
- This product is only for general family bathing, please do not use it for drinking and fish farming.




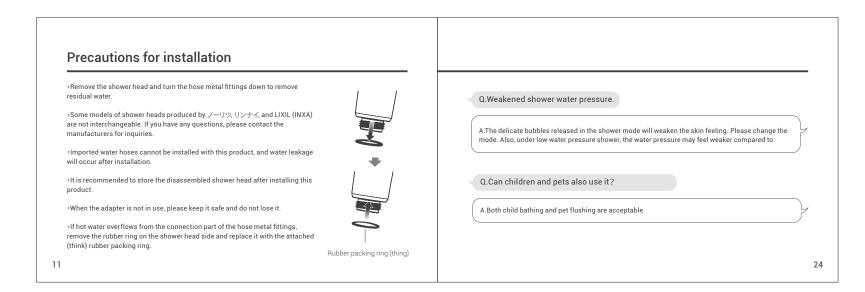
Product specifications Name of each part Brand MYTREX Main body Accessories Product name HIHO FINE BUBBLE+ [Three types of adapters] Model MT-HFBP22SL Shower head Product weight approximately 280g approximately 100×256×76mm (width x height x depth) Product size Switching dial K(KVK) M (MYM) G(ガスター Main body, 3 types of adapters, Cover ring, Rubber packing Package content rings (thin), User manual Rubber packing ring ABS, TPE, Copper, Stainless steel, Polyacetal, Ethylene (thick) Main materials propylene rubber, Nitrile rubber filter 0 Rubber packing ring (thin) Outer ring 29

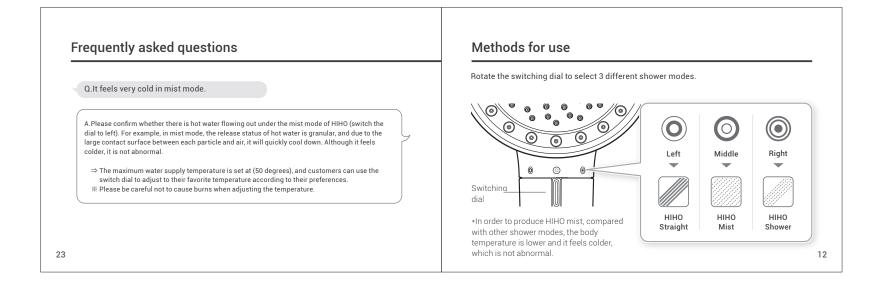












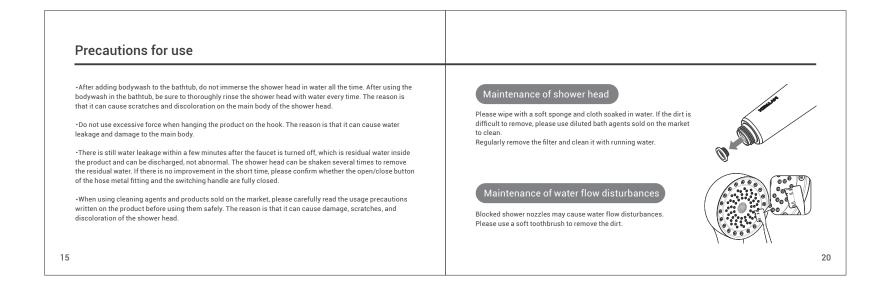




22

13





Methods for maintenance			
Precautions for detergents and cleaning products The detergent mentioned below may cause discoloration, scratches, spots, and other issues on the electroplated surface, rubber parts and plastic. Also, it may cause the f printing of this product to peel off,	 Do not keep the detergent in the bathroom after use. Rinse with plenty of water as soon as possible. The reason is that it can cause damage to resin parts, cutting, scratching, and discoloration of the shower head. Do not use it when red water flows out during the water supply project. The reason is that it can cause malfunction and blockage of the shower head itself. 		
please do not use it. • Indicating as acidic detergent, cleaning solution, bleach.	•Due to differences in usage environment and regions, the water output has decreased after replacing the shower head.		
•Alkaline detergent and cleaning solution. •Cleaning agent, grinding powder (powder and strong grinding things.)	 When switching the shower mode, it will cause changes in the temperature of the hot water. Due to the different specifications of the water heaters used, please also pay attention to select the mode 		
•Nylon brush, metal sieve, sponge. •Drugs such as hydrochloric acid. •Diluents, solvents such as acetone.	•To prevent freezing, remove the water from the hose after use. Shake the shower head vigorously to remov residual water.The reason is that it can cause malfunction, damage, and leakage of the shower head itself		

